## HOW TO REGISTER FOR A NEW COURSE FOR NEXT ACADEMIC YEAR

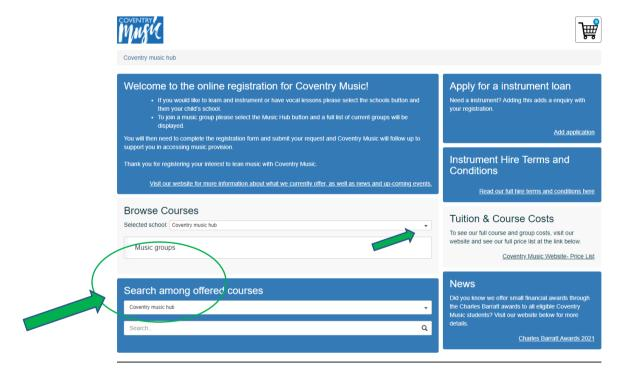
We have a new system which we are rolling out this year. Here are the instructions on how to register your interest in learning music through Coventry Music or attending one of our groups.

## TO REGISTER FOR A MUSIC LESSON/TUITION:

The link for registering as a new student is https://ukcoventrymusic.speedadmin.dk/registration#/

If you have already had lessons with us or attended a group, you may already have a log in with us – contact us at <a href="music@coventry.gov.uk">music@coventry.gov.uk</a> to check and receive your log in details.

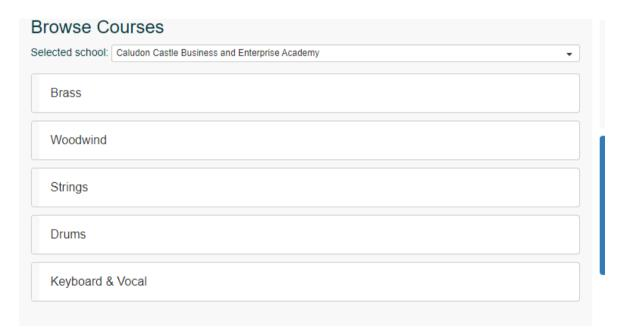
Once you have clicked on the link above you should see the following screen



- If you wish to register for lessons or tuition at a school then you need to select the school your child currently attends.
- Click the small arrow to the right of the white box named "selected school" in the browse courses grey box.

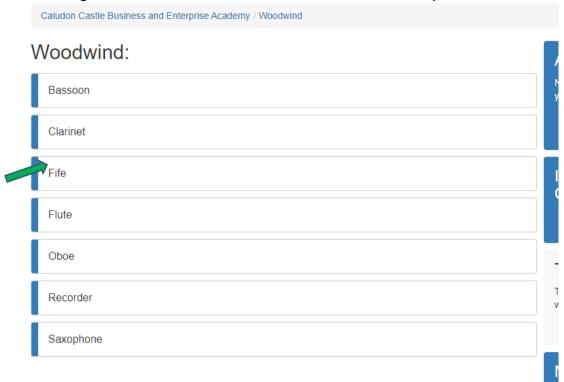
lected school:	Coventry music hub	•
Music group	filter	○ School ● Music hub
	Coventry music hub	
	Virtual School	

- Search among offered courses
- Click the school button (indicated above) and you should see a list of schools appear
- Find your child's school and click it.
- If you would to have lessons directly with us at our new music centre due to open Sep 2021, (usually after school hours) then please select Drapers Hall - Coventry Music Hub as the school. These places will be strictly limited.
- You should then get the following options appear

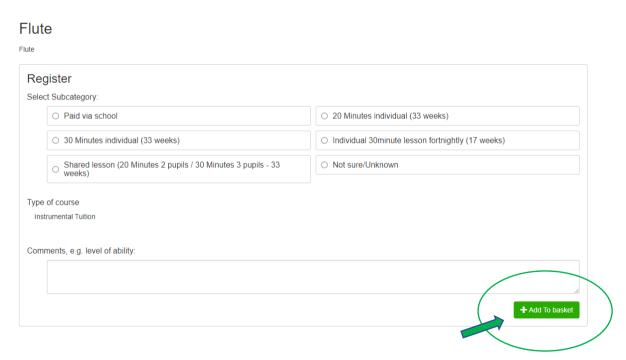


• Choose the correct category for the instrument your child wants to play

You will then get a further list of choices of instruments we currently offer



- Select the instrument you would like
- You should then see this screen



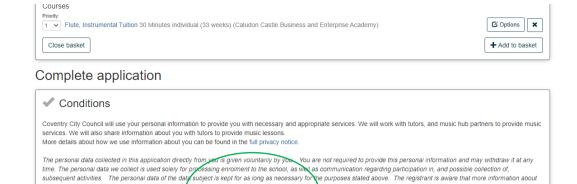
Select the type of lesson you would like

- paid via school is for lessons usually primary schools where you pay for lessons directly with the school – not through us)
- choose individual or shared lessons and lesson length (see our price list on our website for full price options)
- if you are not sure which lesson to select please click unknown and leave us a message in the comment box with your requirements
- You may also add any other comments you think we need to know in the comment box, or contact us at <a href="music@coventry.gov.uk">music@coventry.gov.uk</a> to discuss your registration
- Then click the green add to my basket button
- You will then see this screen

Your selection has been added to the basket



- From here you can add more courses to your basket "add more courses"
- See what you have chosen "open basket"
- Complete your application "complete application"
- Or choose to "add instrument hire"
   (Please note if you already have an instrument on loan from us you do not need to add new hire, and you should be able to see the instrument you hire on your profile page)
- Once you are ready to complete your registration either select the "complete registration" option here or click the registration tab at the top of the screen
- To complete your registration, you need to check and complete all your details.
- Firstly you need to read and agree to our terms and conditions



Coventry Music - RESPONSIBILITIES

Coventry Music will seek to ensure that:

. Tutors provided are of appropriate experience, qualification and skill to deliver the services

the Personal Data Act and the Personal Data Regulations is available at https://ico.org.uk/

Tutors have all been DBs checked and, in line with Coventry Music policy, will be required to complete a self-declaration form on an annual basis. Tutors must wear an ID badge which will contain their DBS number.

d conditions

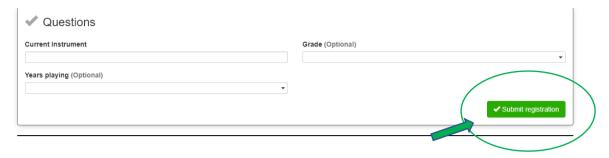
Tutors carry public liability and professional indemnity insurance up to the minimum value of £5m in respect of the provision the Services.

Coventry Music Safeguarding and Data Protection policies are in place and followed by all tutors, in line with the school's Health and Safety, Behaviour and Safeguarding guidance and policies, and the provisions the GDPR.

Coventry Music cannot take responsibility for undelivered lessons when a tutor is available or has already arrived at a designated setting. This will apply in the following

☐ Laccept the GDPR terms

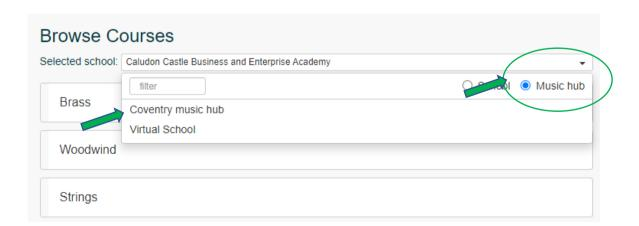
- Click the square tick both below each section when you are happy to accept.
- You will not be able to continue to the next section until you have accepted both sections
- Click the green next button on the bottom right
- Next In the student and parent/carer section please add and check all your details are correct and no sections are missing.
  - Please do check that all the details are correct as it is important, we hold the correct information at all times.
  - The first time your register you may need to also click the small tick boxes next to each text box to confirm you have checked the details
  - Once you have completed a section click the green next button to move to the next section
  - In the parent/carer section you also have the option to add another parent if you
    would like any information/contact to be sent to an additional person. This will
    link up with your account.
- Once you have answered the additional questions in the questions section you can click on the green submit button.



- You should then see a confirmation screen appear and you should receive an email confirming your registration
- You will then be on our waiting list ready for lessons in September.
- Lessons will be assigned once a tutor is confirmed and the tutor has scheduled the lessons. You will should receive a confirmation of this and can always see your scheduled lessons/registrations on the startpage or the "My Timetable" tab at the top of the page.
- If nothing appears in your calendar ad you are still appearing on the waiting list, then the lessons have not been scheduled yet.
- PLEASE NOTE Signing up does not guarantee you will receive lessons with us.
   However, please do select the course you are interested in and we will be in touch with more details as soon as we can, or alternatives should the course you have selected not be available.

## **HOW TO REGISTER ON ENSEMBLE GROUP**

 If you wish to register for an ensemble music group, follow the same process as above, except do not select a school but select music hub and then Coventry Music Hub



•

- If you then click music groups, you will see a full list of the music groups we offer.
- More details of the individual musi groups can be found on our website here: https://www.coventrymusichub.co.uk/groupsandchoirs
- PLEASE NOTE music groups may be subject to change especially at the start of the new academic year, especially in terms of meeting days and times.

If you have any more questions then please email us at music@coventry.gov.uk.

If you have an error sending a photo or screen shot of your problem or error can be very helpful.